






## **Wall Cabinet**



W2682-303014

Products Shown In Room	Model #
CaseworkUSA® Double Glass Door Wall Cabinet	W2682-303014
CaseworkUSA® Top-Split Drawer over Double Door Base Cabinet	B2400-303323
CaseworkUSA® Sink Base Cabinet	B4402-303323
CaseworkUSA® Corner Wall Cabinet	W2951-243024
CaseworkUSA® Double Door Tall Cabinet	T3232-368423
CaseworkUSA® Double Glass Door Tall Cabinet	T3622-368423
EPIC Tables with Phenolic Top	EPC8082-FX
Jackson Teacher's Desk	TD2010-AC
Custom Science Workstation	Call Estimating









### **Base Cabinet**



B2325-303523 Unit shown in Premium finish and with optional kick trim

Products Shown In Room	Model #
CaseworkUSA® Single Drawer over Double Door Base Cabinet	B2325-303523
CaseworkUSA® Sink Base Cabinet	B4402-303523
CaseworkUSA® Double Glass Door Wall Cabinet	W2682-303014
Custom Shelving	Call Estimating
Ероху Тор	Call Estimating










# **Tall Cabinet**



T3622-368423

Products Shown In Room	Model #
CaseworkUSA® Double Glass Door Tall Cabinet	T3622-368423
CaseworkUSA® Top-Split Drawer over Double Door Base Cabinet	B2400-303323
CaseworkUSA® Sink Base Cabinet	B4102-303323
Demo Station / Science Workstation	SC8340-SKHW-AC
ELO® Trapezoid Table	ELS7212-ADJ-CA
ELO® Rectangle Table	ELS7069-ADJ-CA








## **Sink Base Cabinet**



Products Shown In Room	Model #
ADA Compliant Sink Base Cabinet	ADAS-362423
CaseworkUSA® Double Door Tall Cabinet	T3232-368423
CaseworkUSA® Double Door Base Cabinet	B3112-303323
CaseworkUSA® Double Door Wall Cabinet	W2182-303014
Custom Cubbies	Call Estimating







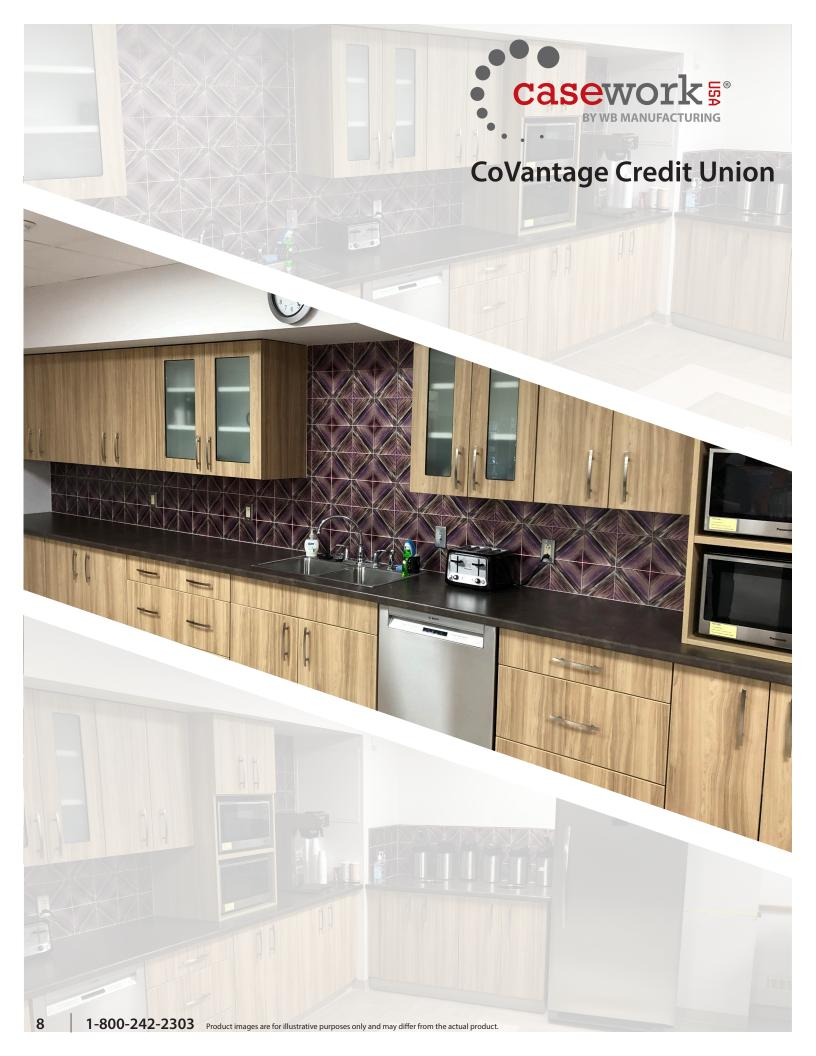


Sliding Door Base Cabinets


**Drawer Base Cabinets** 











Add a Phenolic Resin, Butcher Block, or High Pressure Laminate Top to Complete Your CaseworkUSA® Cabinet.



### Phenolic Resin

With high resistance to chemicals, humidity and abrasion, our standard 1" thick black phenolic resin tops provide the perfect surface for lab tops, shelves and panels.

#### **Butcher Block**

Butcher block benchtops are rugged, yet yielding, providing a safe surface for crafted from face-glued hardwood strips, sanded to a smooth finish for outstanding strength and quality appearance.

### High Pressure Laminate

Perfect for assembly and packing stations, our high-pressure laminate (HPL) tops are easy to clean and are resistant to mars, burns, stains, oils and most solvents. HP laminate tops are constructed with a phenolic or resin backer sheet to balance the construction and are also available with a chemical resistant surface.

#### CaseworkUSA® Overview

Classic Finish (/C): Decorative high pressure laminate (HPL) on exposed surfaces; door fronts, drawer fronts, exposed ends (optional), wall cabinet bottoms,

open interiors, interiors with sliding doors and behind glass doors. White thermal fused laminate (TFL) on semi-exposed and hidden

surfaces. Drawer boxes are always white, thermal fused laminate (TFL).

Premium Finish (/P): Double sided high pressure laminate (HPL) applied to all surfaces of cabinets. Drawer boxes are always white, thermal fused laminate (TFL).

Case: Fully doweled 0.75", full subtop and 0.5" inset back fully housed at top, bottom and back, matching 3mm PVC edge banding

Top: 1" (HPL) w/1" backsplash up to 144" (sold separately, field installed), matching 3mm PVC edge banding

Drawers: 0.75" matching HPL front w/3mm PVC edge banding, 4" satin nickel pulls, standard full extension side mount steel ball bearing glide

0.75" HPL door fronts, 3mm PVC edge banding, 4" satin nickel pulls, 6-point adjustable concealed hinge (European hinge), Disc Tumbler lock Doors:

standard only on Wardrobe cabinets, optional on all other cabinets

Shelves: 0.75" white TFL on interior shelves, HPL on exposed shelves and HPL on interior shelves on open units (fixed are fully doweled, adjustable

have 4 double-pin shelf clips)

Base: 0.75" exterior grade unfinished plywood applied base (no finished materials provided as standard), matching 3mm PVC edge banding on

front edge.

Optional: Deadbolt lock (standard on all Wardrobe cabinets with doors), non-standard edge band, finished ends, cabinets available with all fixed

shelves (call Estimating),

**Premium:** Select 1 HPL color on all surfaces Classic: Select 1 HPL color on exposed surfaces

Drawer boxes are white Thermal Fused Laminate (TFL).

#### Standard HPL Colors See 'WB Finishes' section for available edge banding colors.

